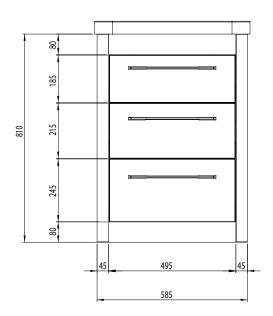
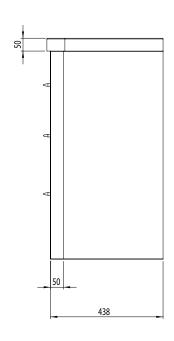
Technical Data Sheet

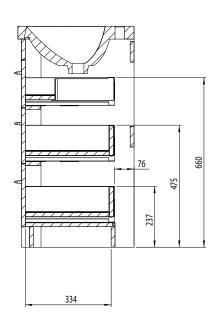
CONTOUR 600mm Floor Mounted 3 Drawer Unit

Whats in the box: 1x CN6016.X









*Reference basin TDS for further info

Diagrams not to scale All dimensions in mm tolerance of +/-5mm

Materials

Carcass: 16mm Painted & Melamine Faced MDF Fascia Components: 16mm Painted MDF

- **Dimensions are subject to change, customers are advised to measure actual product before commencing installation.
- ***Fixing point dimensions are for guidance only/the positions of wall fixing must be checked when product is received.

Extra Dimensions

Internal Drawer Depth - Front to Back:327mmInternal Drawer Height:70mmInternal Drawer Width:453mm

Drawer Cut Out (W&D): 130mm x 235mm

FAQs

Q: How big is the plumbing void? A: 76mm.

Q: Are the handles fitted?

A: No, handles need fixing. Holes are pre-drilled.

Q: How far apart are the hole centres for the handles? A: 320mm.

Q: Are the drawer runners soft close?

A: The runners are both soft close and quick release.

Q: Can the drawers be adjusted?

A: The drawers can be adjusted as detailed in the supplied instructions

Q: How deep is the unit with drawers open? A: Approx 780mm.

Q: What is the interior finish of the unit?

A: The unit interior is the same finish as the exterior.

NOTE: Colours unique to Roper Rhodes - No RAL Code available