## Technical Data Sheet

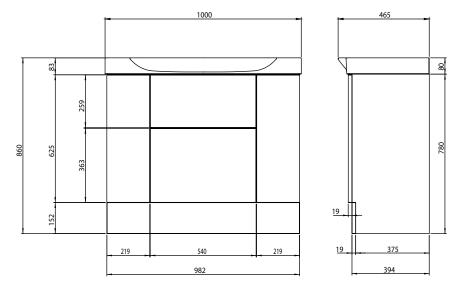
# ROPER RHODES®

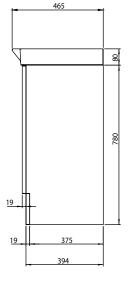
### ACADEMY 1000mm Floor Mounted Unit

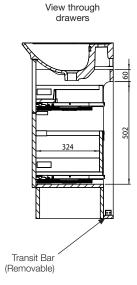
Whats in the box: 1x ACY10F.X

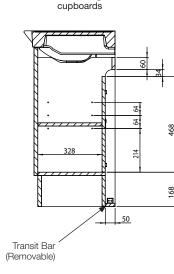
\*Reference basin TDS for further info

View through









Diagrams not to scale All dimensions in mm tolerance of +/-5mm

#### **Materials**

Carcass: 16/18mm Painted & Melamine faced MDF Fascia Components: 19mm Painted MDF

- \*\*Dimensions are subject to change, customers are advised to measure actual product before commencing installation.
- \*\*\*Fixing point dimensions are for guidance only/the positions of wall fixing must be checked when product is received.

## Extra Dimensions

Internal Drawer Depth - Front to Back:

Internal Drawer Height: Internal Drawer Width:

Drawer Cut Out (W&D):

324mm

69mm (Top) 201mm (Bottom)

483mm

170mm x 231mm

#### **FAQs**

Q: How big is the plumbing void?

A: 50mm

Q: How far apart are the hole centres for the handles?

A: N/A

Q: Are the handles fitted?

A: No, holes need drilling. Please refer to handle template provided.

Q: Are the runners soft close?

A: The runners are both soft close and quick release.

Q: How deep is the unit when the drawers are fully open?

A: Approx: 750mm.

Q: Can the drawers be adjusted?

A: The drawers can be adjusted as detailed in the supplied instructions.

Q: What is the door opening angle?

A: 90°

Q: What is the interior finish of the unit?

A: The unit interior finish is dark grey except for the side panels which match the

Q: Can I remove the transit bar at the bottom of the unit?

A: Yes, this should be removed on installation.

Q: Are the shelves adjustable in cupboards on both sides?

Q: What drawer does the rubber matting come in? Size?

A: Top drawer only. 483mm x 322mm with central cut for U Cut Out

NOTE: Colours unique to Roper Rhodes - No RAL Code available