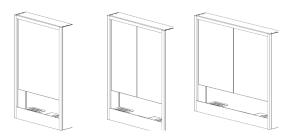
ROPER RHODES®

Technical Data Sheet **BOOST**



Box Contents:

Boost Cabinet | 5 glass shelves | 1x Wall hanging bracket | 3x wall plugs | 3x screws | Instructions booklet

Materials:

Carcass: Extruded Aluminium | Door: Mirror on Mirror | Backboard: 3mm MDF and 5mm glass Glass: 3mm PVC Backed

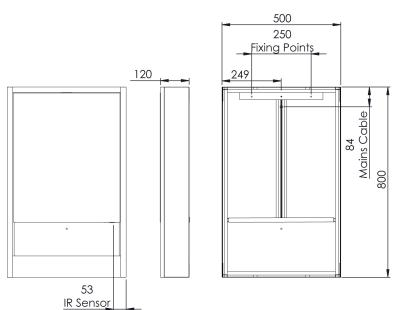
| FAQ's: | Units | BTC050 | BTC060 | BTC080 |
|--|-------|---|------------------|------------------|
| Recess dimensions (H x W) – See notes | mm | 777 x 490 x 105 | 777 x 590 x 105 | 777 x 790 x 105 |
| Internal dimensions (H x W x D) | mm | 442 x 526.5 x 83 | 542 x 526.5 x 83 | 742 x 526.5 x 83 |
| Shelf dimensions (W x D x H) | mm | 191.5 x 82 x 5 | 241.5 x 82 x 5 | 341.5 x 82 x 5 |
| Max shelf spacing | mm | 70 | | |
| Distance between door hinges | mm | 345 | | |
| Individual door dimensions (H x W x D) | mm | 439 x 550 x 6 | 269 x 550 x 6 | 369 x 550 x 6 |
| Door opening angle | 0 | 110 | | |
| Depth with door fully open | mm | Surface Mount: 550 + 120 | | |
| Hanging bracket centres | mm | NA | | |
| What is the thickness of the mirror glass? | mm | 6 | | |
| Is the cabinet IP44 rated? | - | Yes | | |
| What size fuse should I use? | - | Seek the advice of an electrician | | |
| What is the total power consumption? | W | 88 | 117 | 125 |
| Does the mirror have an energy rating? | - | F | | |
| What is the colour of the light and the Kelvin rating? | К | 2700k - 6000K | | |
| What is the Lumen of the LEDs?* | Lms | 1140 | 1380 | 1890 |
| What is the wattage of the lights? | W | 18 | 22 | 30 |
| Where is the IR Sensor located? | - | Underneath doors - Right side | | |
| Where is the shaver socket located? | - | In the centre column | | |
| Can the LED lighting be replaced? | - | No | | |
| Can the slider controller switch be replaced? | - | Yes | | |
| What is the output of the demister pad? | W | 25 | 50 | 50 |
| What are the dimensions of the demister pad? | mm | 200 x 300 200 x 300 x 2pcs | | |
| How do I turn on the demister pad? | - | The demister pad will turn on when the LEDs are turned on. | | |
| Are illuminated mirrors supplied with mains cable? | - | All illuminated mirrors are supplied with a removeable 500mm mains cable. There is ample storage for excess cable in the back of the unit. | | |

Recessing the cabinet – the product is designed to be installed into a 100mm stud wall. Depending on fascia finishes, there may be a small gap between the cabinet frame and wall finish to accommodate sealant around the perimeter.

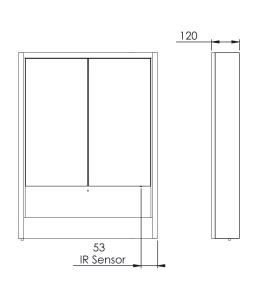
Dimensions are subject to change; customers are advised to measure actual product before commencing installation. Fixing point dimensions are for guidance only/the positions of wall fixing must be checked when product is received. *The Lumen represents the output of the LED. This may vary depending on the diffuser material i.e., glass or acrylic.

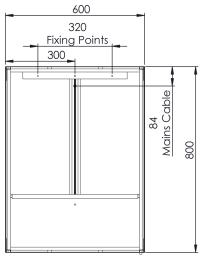
ROPER RHODES[®]

BTC050

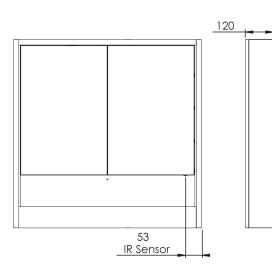


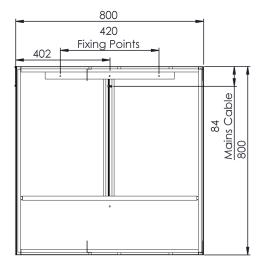
BTC060





BTC080





Roper Rhodes, Brassmill Lane Trading Estate, Bath BA1 3JF TEL: 01225 303 900 | techsupport@roperrhodes.co.uk www.RoperRhodes.co.uk