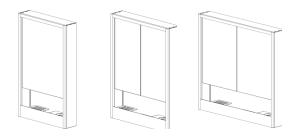
ROPER RHODES®

Technical Data Sheet

BOOST



Box Contents:

Boost Cabinet | 5 glass shelves | 1x Wall hanging bracket | 3x wall plugs | 3x screws | Instructions booklet

Materials:

Carcass: Extruded Aluminium | Door: Mirror on Mirror | Backboard: 3mm MDF and 5mm glass

Glass: 3mm PVC Backed

FAQ's:	Units	BTC050	BTC060	BTC080
Recess dimensions (W x H x D) – See notes	mm	490 x 777 x 105	590 x 777 x 105	790 x 777 x 105
Internal dimensions (W x H x D)	mm	442 x 526.5 x 83	542 x 526.5 x 83	742 x 526.5 x 83
Shelf dimensions (W x H x D)	mm	191.5 x 5 x 82	241.5 x 5 x 82	341.5 x 5 x 82
Max shelf spacing	mm	70		
Distance between door hinges	mm	345		
Individual door dimensions (W x H x D)	mm	439 x 550 x 6	269 x 550 x 6	369 x 550 x 6
Door opening angle	0	110		
Depth with door fully open	mm	Surface Mount: 550 + 120		
Hanging bracket centres	mm	NA		
What is the thickness of the mirror glass?	mm	6		
Is the cabinet IP44 rated?	-	Yes		
What size fuse should I use?	-	Seek the advice of an electrician		
What is the total power consumption?	W	88	117	125
Does the mirror have an energy rating?	-	F		
What is the colour of the light and the Kelvin rating?	K	2700k - 6000K		
What is the Lumen of the LEDs?*	Lms	1140	1380	1890
What is the wattage of the lights?	W	18	22	30
Where is the IR Sensor located?	-	Underneath doors - Right side		
Where is the shaver socket located?	-	In the centre column		
Can the LED lighting be replaced?	-	No		
Can the slider controller switch be replaced?	-	Yes		
What is the output of the demister pad?	W	25	50	50
What are the dimensions of the demister pad?	mm	200 x 300 200 x 300 x 2pcs		
How do I turn on the demister pad?	-	The demister pad will turn on when the LEDs are turned on.		
Are illuminated mirrors supplied with mains cable?	-	All illuminated mirrors are supplied with a removeable 500mm mains cable. There is ample storage for excess cable in the back of the unit.		

Recessing the cabinet – the product is designed to be installed into a 100mm stud wall. Depending on fascia finishes, there may be a small gap between the cabinet frame and wall finish to accommodate sealant around the perimeter.

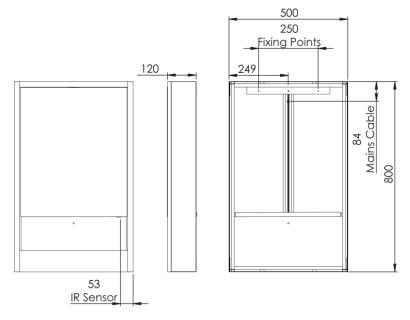
Dimensions are subject to change; customers are advised to measure actual product before commencing installation.

Fixing point dimensions are for guidance only/the positions of wall fixing must be checked when product is received.

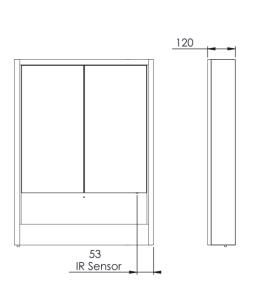
^{*}The Lumen represents the output of the LED. This may vary depending on the diffuser material i.e., glass or acrylic.

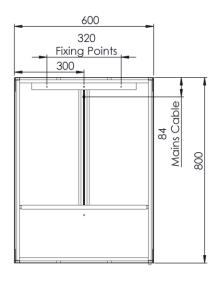
ROPER RHODES®

BTC050

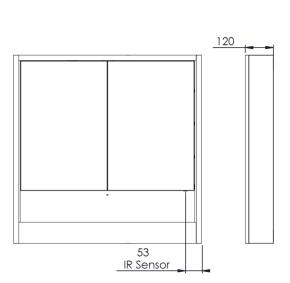


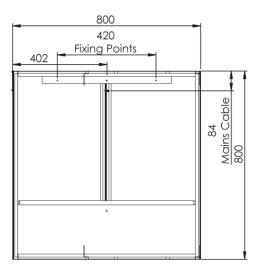
BTC060





BTC080





Roper Rhodes, Brassmill Lane Trading Estate, Bath BA1 3JF TEL: 01225 303 900 | techsupport@roperrhodes.co.uk www.RoperRhodes.co.uk