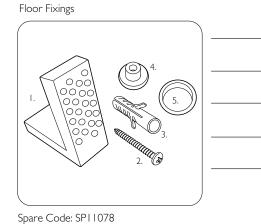
## **TECHNICAL DATA SHEET**

Marston Semi-Comfort Height Open Back CC WC

## **TAVISTOCK**

NO.	Description	Product Code	Fixings included	Gross Weight
1	Close Coupled Button Cistern	C1255SBRS	YES	14KG
2	Soft Close Quick Release Seat	TS1255S-SF	YES	3KG
3	Open Back CC WC	PC1250S	YES	34KG





ı. 2x Nylon Floor Bracket

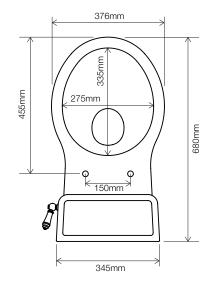
2. 4x Stainless Steel Screws

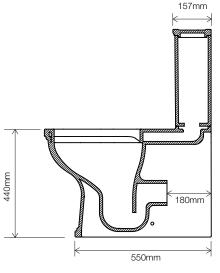
3. 2x Nylon Screw Plugs

4. 2x Nylon Screw Collars

5. 2x Nylon Collars Caps (Metalic Finish)

DIMENSIONS





DIAGRAMS NOTTO SCALE | ALL DIMENSIONS IN MM TOLERANCE OF  $\pm$  5MM  ${\it ALL PRODUCTS CONFORM TO BRITISH STANDARDS }$ 

180mm 835mm

\*Dimensions are subject to change, customers are advised to measure actual product before commencing installation.

\*\*Fixing point dimensions are for guidance only. The positions of fixings must be checked when product is received.

## **FAQs**

- Q Where is the inlet valve?
- A Bottom inlet, back left of pan.
- Q What is the flush volume?
- A 4.5/3L
- Q Are there any other compatible seats?
- A Yes, a solid wooden natural oak seat and painted wooden seats in matt black and white are available.
- Q Rim Type?
- A Rimless

- Q What finish is the ceramic glaze?
- A Alpine White
- Q What finish is the flush handle supplied with the cistern?
- A Brass
- Q Can the cistern come with another flush handle finish?
- A Yes, by using the code C1255SCHR, the cistern is provided with a chrome material

Key Dimensions Descriptions	Key Dimensions (mm)	
Front to Back Footprint	420mm/550mm from wall	
Left to Right Footprint	240mm	
Bowl Front to Back	335mm	
Bowl Left to Right	275mm	
Pan Height (+Cistern)	440mm (835mm)	
Pan Overall Front to Back	680mm	
Centre Waste Outlet to Floor	180mm + 15mm - 10mm	
Width of Void	185mm	
Is there a Ceramic Brace Bar	No	
Distance from Spigot to back of Pan	180mm	

- Q Can the handle be used on both sides of the cistern?
- A No, the handle can only be used on the right hand side of the cistern, as shown above.