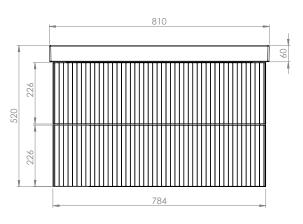
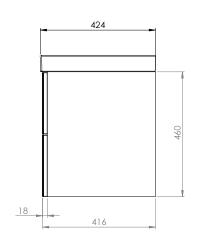
Technical Data Sheet

Cadence Fluted Wall Mounted Unit

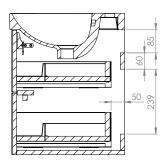
What's in the box: 1x CA800W.X + Fixings







*Reference basin TDS for further info



Diagrams not to scale All dimensions in mm Tolerance of +/-5mm

Materials

Carcass: 18mm MFC or Painted MDF Fascia Components: 18mm MFC or Painted MDF

Dimensions are subject to change, customers are advised to measure actual product before commencing installation. *Fixing point dimensions are for guidance only/the positions of wall fixing must be checked when product is received.

Extra Dimensions	
Internal Drawer Depth - Front to Back: Internal Drawer Height: Internal Drawer Width: Drawer Cut Out (W&D): Hanger Centres:	327mm 70mm 706mm 204mm x 243mm 731mm
FAQs	
Q: How big is the plumbing void at the back of the furniture?	A: 51mm
Q: Are the handles fitted?	A: No, handles need fitting.
Q: Are the runners soft close?	A: The runners are both soft close and quick release.
Q: How deep is the unit when the drawers are fully open?	A: Approx. 780mm including handle.
Q: Can the drawers be adjusted?	A: The drawers can be adjusted as detailed in the supplied instructions.
Q: What is the interior finish of the unit?	A: The unit interior finish is dark grey.
Q: Why wont the basin fit on the furniture?	A: Make sure the silicone strip has been fixed to the underside of the basin before installing if using a ceramic basin.
Q: Which handles are available with fluted drawer fronts?	A: Our profile handle, Cadence Handle 01, is compatible with our fluted drawer fronts.

NOTE: Colours unique to Tavistock - No RAL Code available