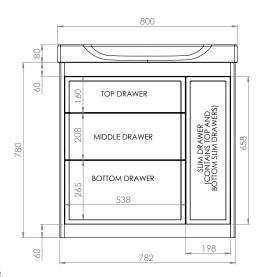
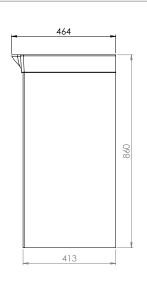
## Technical Data Sheet

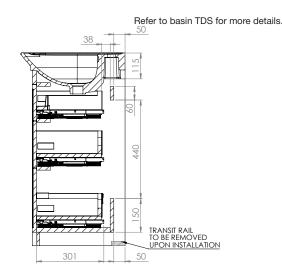
# ROPER RHODES®

### Concierge 800 Floor Mounted Unit

What's in the box: 1x CCG8F.X + fixings







#### **Materials**

Side panels: 20mm painted MDF Fascia Components: 18mm painted MDF Diagrams not to scale All dimensions in mm Tolerance of +/-5mm

- Dimensions are subject to change, customers are advised to measure actual product before commencing installation.
- Fixing point dimensions are for guidance only/the positions of wall fixing must be checked when product is received.

#### Extra Dimensions

Internal Drawer Depth - Front to Back: 275mm

Internal Drawer Height: Top drawer: 70mm, Middle Drawer: 100mm, Bottom Drawer: 155mm

Top slim drawer: 70mm, Bottom slim drawer: 100mm

Internal Drawer Width: Standard drawers: 500mm Slim drawer: 140mm

Drawer Cut Out (W&D): 150mm x 240mm

#### **FAQs**

A: 50mm Q: How big is the plumbing void?

Q: Are the handles fitted? A: No, holes need drilling. Please refer to the instructions for guidance

on handle positioning.

Q: Are the runners soft close? A: The runners are both soft close and guick release.

Q: How deep is the unit when the drawers are fully open? A: Approx: 620mm.

Q: Can the drawers be adjusted? A: The drawers can be adjusted as detailed in the supplied instructions.

Q: What is the interior finish of the unit? A: The unit interior finish is dark grey.

Q: Can I remove the transit bar at the bottom of the unit? A: Yes, this should be removed on installation.

Q: Can this unit be secured to the wall? A: Yes, the unit should be secured to a solid wall via the pre-installed

corner bracket.

The unit should always be secured to the wall to allow all drawers to be opened safely.

Note: colours unique to Roper Rhodes - no RAL code available