## Cover - Technical Data Sheet

#### ROPER RHODES<sup>®</sup> BATH

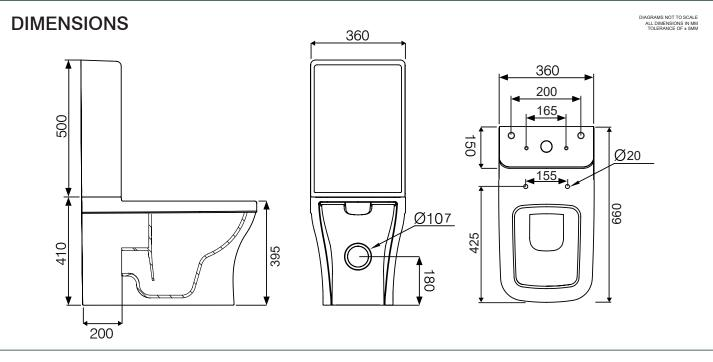


Customer Services: Roper Rhodes Ltd, Brassmill Lane Trading Estate, Bath, BA1 3JF Tel: 01225 303 900 Fax: 01225 448 877 Email: sales@roperrhodes.co.uk Web: www.roperrhodes.co.uk

# Close Coupled Fully Enclosed WC, Cistern & Seat ROPER RHODES®



NO.	DESCRIPTION	PRODUCT CODE	FIXINGS INCLUDED?	GROSS WEIGHT	NET WEIGHT
1	COVER CLOSE COUPLED PAN	CCCPAN	YES	39.8kg	39.8kg
2	COVER SOFT CLOSE SEAT	CSCTS	YES	3kg	3kg
3	COVER CERAMIC SHROUD AND CISTERN	CCCTNK	YES	12.55kg	12.5kg



#### FAQ

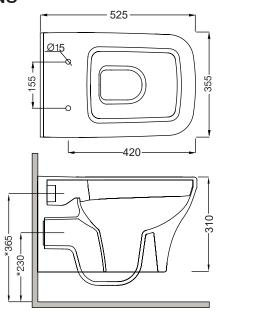
Where is the water inlet located? The water inlet is located on the bottom left hand side of the cistern and is a 1/2" BSP inlet. Are the cistern fittings WRAS approved? Yes, the cistern fittings are Fluidmaster and WRAS approved. How do I remove the cistern for replacement parts? The cistern shroud can be lifted up off the brackets allowing access to the plastic cistern tank.

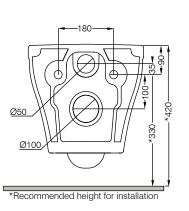
AGRAMS NOT TO SCALE ALL DIMENSIONS IN MM TOLERANCE OF ± 5MM



NO.	DESCRIPTION	PRODUCT CODE	FIXINGS INCLUDED?	GROSS WEIGHT	NET WEIGHT
1	COVER WALL HUNG PAN	CWHPAN	YES	29.8kg	29.8kg
2	COVER SOFT CLOSE SEAT	CSCTS	YES	3kg	3kg

#### DIMENSIONS





#### FAQ

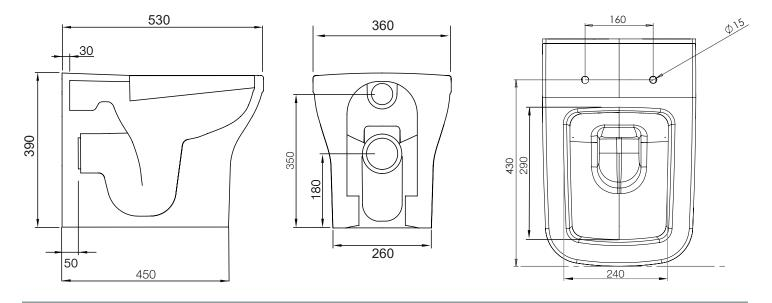
Do any other seats fit? No, only use the specific Cover Soft Close Seat (CSCTS). How does the pan fit to the wall hung frame? The pan is supplied with concealed fixings which are secured through access holes in the side of the pan.



NO.	DESCRIPTION	PRODUCT CODE	FIXINGS INCLUDED?	GROSS WEIGHT	NET WEIGHT
1	COVER BACK TO WALL PAN	CBWPAN	YES	33.9kg	33.9kg
2	COVER SOFT CLOSE SEAT	CSCTS	YES	3kg	3kg

## DIMENSIONS

AGRAMS NOT TO SCALE ALL DIMENSIONS IN MM TOLERANCE OF ± 5MM



#### FAQ

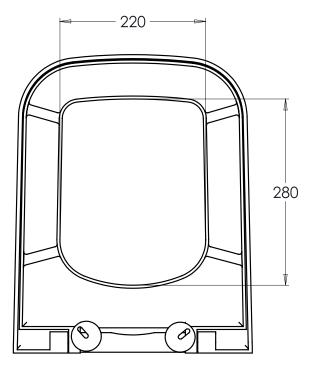
Do any other seats fit? No, only use the specific Cover Soft Close Seat (CSCTS).

DIAGRAMS NOT TO SCALE ALL DIMENSIONS IN MM TOLERANCE OF ± 5MM



NO.	DESCRIPTION	PRODUCT CODE	FIXINGS INCLUDED?	GROSS WEIGHT	NET WEIGHT
1	COVER SOFT CLOSE SEAT	CSCTS	YES	3kg	3kg

## DIMENSIONS



Customer Services: Roper Rhodes Ltd, Brassmill Lane Trading Estate, Bath, BA1 3JF Tel: 01225 303 900 Fax: 01225 448 877 Email: sales@roperrhodes.co.uk Web: www.roperrhodes.co.uk

DIAGRAMS NOT TO SCALE ALL DIMENSIONS IN MM TOLERANCE OF ± 5MM



NO.	DESCRIPTION	PRODUCT CODE	FIXINGS INCLUDED?	GROSS WEIGHT	NET WEIGHT
1	COVER SEMI-COUNTERTOP BASIN	C3SCBAS	N/A	14.95kg	14.95kg

#### DIMENSIONS

560 00 280 <u>ø3</u>5 125 06 125 290 <u>ø4</u>6 530 6 89 174 ,87 £ <u>R70</u> <u>R70</u> 68 25 290

#### FAQ

Is the basin glazed on the back and underside? **Yes.** Is the basin supplied with a fitting template? **Yes.** 

435

Dimension	Measurement
Internal Depth	80mm
Waste Centre to Back of Basin	60mm
Basin Belly Depth	140mm



NO. DESCRIPTION	PRODUCT CODE	FIXINGS INCLUDED?	GROSS WEIGHT	NET WEIGHT
1 COVER SLIM SEMI-COUNTERTOP BASIN	C2SCBAS	N/A	12.3kg	12.3kg
	46 Ø 20 100 220 Ø 70	)		DIAGRAMS NOT TO SCALE ALL DINENSIONS IN MM TOLERANCE OF 2 5MM
	Ø 70 Ø 70		40 132 	

#### FAQ

Is the basin glazed on the back and underside? **Yes.** Is the basin supplied with a fitting template? **Yes.**