✓ ROPER RHODES

Technical Data Sheet ESTA

No.	Description	Code	Fixings Included
1	455 Freestanding Unit	ESVB45	No
2	455 Wall mounted Unit	ESWM45	Yes



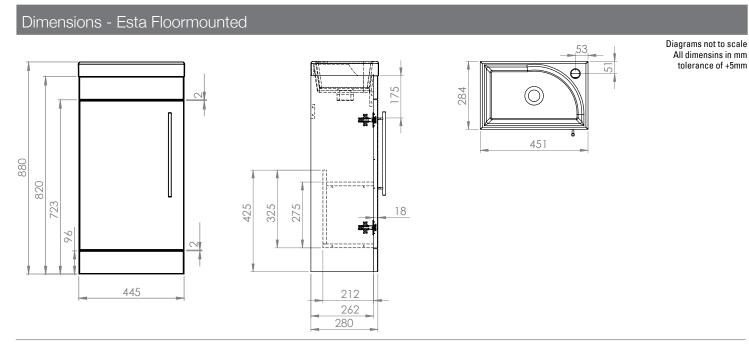




Finishes Available		
Gloss White		
Anthracite		
Walnut		

FIXINGS: HANGING BRACKETS & SCREWS

tolerance of +5mm

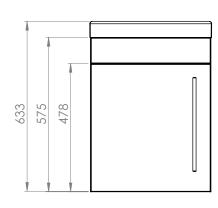


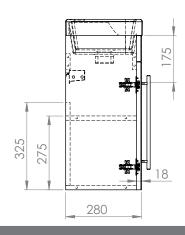
Customer Services: Roper Rhodes Ltd, Brassmill Lane Trading Estate, Bath, BA1 3JF Tel: 01225 303 900 Fax: 01225 448 877 Email: sales@roperrhodes.co.uk Web: www.roperrhodes.co.uk

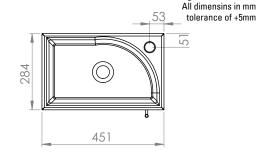
✓ ROPER RHODES

Technical Data Sheet ESTA

Dimensions - Esta Wallmounted

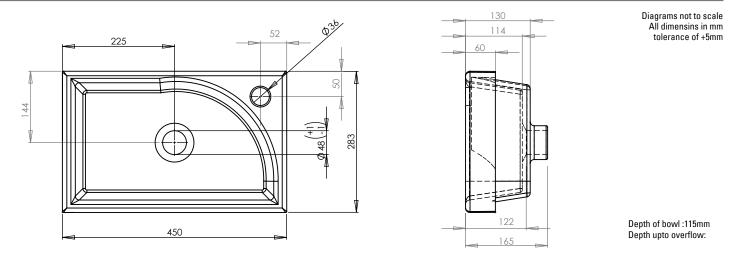






Diagrams not to scale

Dimensions - Esta Basin



FAQ's

Q: Is the door reversible?

A: Yes so there are pilot holes to be drilled for the handle. The customer can choose to have the handle horizontal or vertically mounted

- Q: What are the hole centres for the handle?
- A: The distance between the hold centres for the handle is 287mm.
- Q: Does the basin have an overflow?
- A: Yes, this is built into the basin so the customer should use a slotted waste
- Q: Does the floormounted unit have hangers?

A: No, but it should be fixed back to the wall through the back brace. Fixings are not supplied so suitable ones should be bought for wall type.

Q: How do I fix the basin to the unit?

A: This should be siliconed in place along the side panels and top fascia. This will fix the basin in place and also prevent any water ingress

Q: Is the shelf removable / adjustable?

A: They are not adjustable. In the WM it is fixed and a structural piece. In the FM it is removable so can be replaced

Q: Are the plinths and fascias removable?

A: Yes, but they are screwed in from the back so can only be replaced easily before installation.