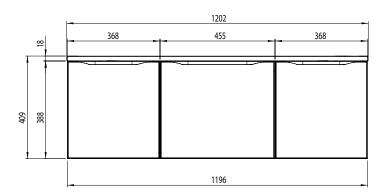
# Technical Data Sheet

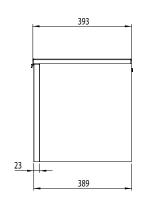
# ROPER RHODES®

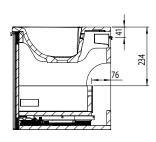
# Frame 1200mm Wall Mounted Unit

Whats in the box: 1x FRM1200D.X + Wall Fixings

\*Reference basin TDS for further info







Diagrams not to scale All dimensins in mm tolerance of +5mm

#### Materials

Carcass: 18mm MDF

Fascia Components: Aluminium Extrusion, 4mm Low Iron Glass, 10mm MDF Backing

- \*\*Dimensions are subject to change, customers are advised to measure actual product before commencing installation.
- \*\*\*Fixing point dimensions are for guidance only/the positions of wall fixing must be checked when product is received.

## Extra Dimensions

Internal Drawer Depth - Front to Back:

Internal Drawer Height:

Internal Drawer Width:

Hanger Centres:

275mm 108mm

Side Drawers: 301mm, Middle Drawer: 400mm

1145mm

## **FAQs**

Q: How big is the plumbing void at the back of the furniture?

A: 76mm

Q: How far apart are the hole centres for the handles?

A: There are no hole centres for the handles.

Q: Are the handles fitted?

A: Yes the handles come pre-fitted.

Q: Are the runners soft close?

A: The runners are both soft close and quick release.

Q: How deep is the unit when the drawers are fully open?

A: Approx. 700mm including handle.

Q: Can the drawers be adjusted?

A: Yes, vertical and horizontal.

Q: What is the interior finish of the unit?

A: Dark Grey

NOTE: Colours unique to Roper Rhodes - No RAL Code available