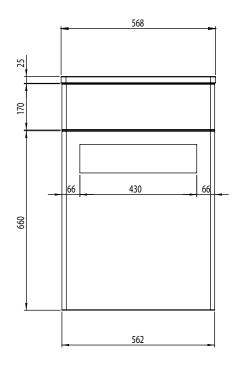
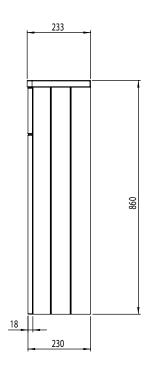
Technical Data Sheet

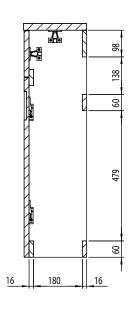
HALCYON Back-To-Wall Unit

Whats in the box: 1x HAL5623.x









<u>Materials</u>

Carcass: 16mm Painted MDF

Fascia Components: 18mm Painted MDF

**Dimensions are subject to change, customers are advised to measure actual product before commencing installation.

***Fixing point dimensions are for guidance only/the positions of wall fixing must be checked when product is received.

FAQs

Q: Are the fascias removable?

Q: Do the fascias come pre-drilled?

Q: How do I fix the unit to the wall?

Q: Can a wall hung frame be used inside the BTW unit?

Q: What cistern is a suitable size for this unit?

Q: What flush button can be used for this unit?

Q: Are the hinges soft close?

A: Yes, They are on quick release clips.

A: No, this must be done to suit the cistern/pan selected.

A: You can secure it to the wall drilling through the back brace using the pre-drilled holes.

A: Yes, only half height frame REF:TR9018 (see brochure for spec)

A: All R2 branded cisterns are suitabe for unit. Non branded products should be checked by installer.

A: All R2 branded flush buttons are suitable.

A: N/A - No hinges

NOTE: Colours unique to Roper Rhodes - No RAL Code available

Diagrams not to scale All dimensions in mm

tolerance of +/-5mm