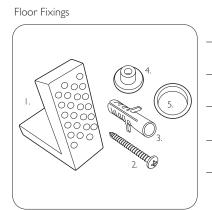
TECHNICAL DATA SHEET

Harrow Closed Coupled Open Back WC

ROPER RHODES®

NO.	Description	Product Code	Fixings included	Gross Weight
1	Close Coupled Cistern	HCCTNK	YES	15.5KG
2	Painted Toilet Seat - White	HSCTSW	YES	3.65KG
3	Open Back WC	HCCPAN	YES	26KG





I. 2x Nylon Floor Bracket

2. 4x Stainless Steel Screws

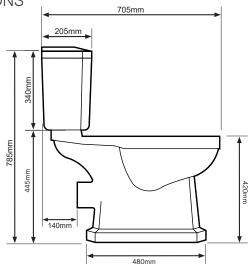
3. 2x Nylon Screw

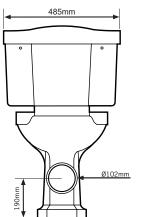
Plugs

4. 2x Nylon Screw Collars

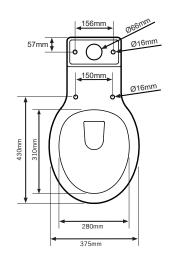
5. 2x Nylon Collars Caps (Metalic Finish)

DIMENSIONS





Spare Code: SP14211



ALL PRODUCTS CONFORM TO BRITISH STANDARDS

DIAGRAMS NOT TO SCALE | ALL DIMENSIONS IN MM TOLERANCE OF \pm 5MM

*Dimensions are subject to change, customers are advised to measure actual product before commencing installation.

FAQs

- Q Where is the inlet valve?
- A Bottom inlet, back right of the pan.
- Q What is the flush volume?
- A 6/4L
- Q Can this pan be used with a side connection outlet pipe?
- A Yes
- Q Are there any other compatible seats?
- A Yes, White and Lansdown painted finish seats
- Q Rim type?
- A Box rim

Key Dimensions Descriptions	Key Dimensions (mm)	
Front to Back Footprint	480mm	
Left to Right Footprint	205mm	
Bowl Front to Back	310mm	
Bowl Left to Right	280mm	
Pan Height (+Cistern)	445mm (785mm)	
Pan Overall Front to Back	705mm	
Centre Waste Outlet to Floor	190mm	
Distance from Spigot to back of Pan	140mm	

^{**}Fixing point dimensions are for guidance only. The positions of fixings must be checked when product is received.