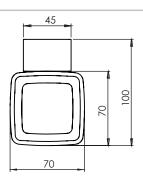
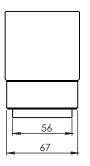
Technical Data Sheet

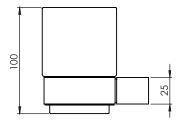
ROPER RHODES®

TOOTH BRUSH HOLDER (FROSTED)

Whats in the box: 1x 7816.02 & Fixings







Diagrams not to scale All dimensions in mm tolerance of +/-5mm

Materials

Frame: Chrome plated brass

Cup: Frosted glass

**Dimensions are subject to change, customers are advised to measure actual product before commencing installation.

***Fixing point dimensions are for guidance only/the positions of wall fixing must be checked when product is received.

FAQs

Q: What is the overall distance from the wall?

Q: Coverplate dimensions?

Q: Fixing point centres?

Q: How thick is the glass?

Q: Is it safety glass?

A: 100 mm

A: 25mm x 45mm

A: 25 mm

A: 4mm

A: Yes