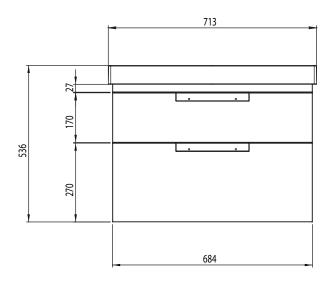
Technical Data Sheet

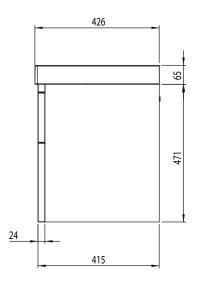
PLATFORM 700mm Wall Mounted Unit

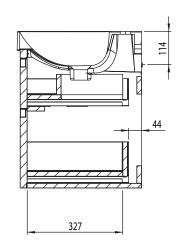
Whats in the box: 1x PLT7012.X + Fixings



*Reference basin TDS for further info







Diagrams not to scale All dimensions in mm tolerance of +/-5mm

Materials

Carcass: 18mm MDF & 16mm MFC Fascia Components: 24mm Painted MDF

**Dimensions are subject to change, customers are advised to measure actual product before commencing installation.

Extra Dimensions

Internal Drawer Depth - Front to Back:

Internal Drawer Height: Internal Drawer Width:

Drawer Cut Out (W&D):

327mm 70

606mm

204mm x 243mm

FAQs

Q: How big is the plumbing void at the back of the furniture?

A: 44mm

Q: Are the handles fitted?

A: No, handles need fitting.

Q: Are the runners soft close?

A: The runners are both soft close and quick release.

Q: How deep is the unit when the drawers are fully open?

A: Approx. 780mm including handle.

Q: Can the drawers be adjusted?

A: They can be adjusted as detailed in the supplied instructions.

Q: What is the interior finish of the unit?

A: Dark Grey on all units.

NOTE: Colours unique to Roper Rhodes - No RAL Code available

^{***}Fixing point dimensions are for guidance only/the positions of wall fixing must be checked when product is received.