ROPER RHODES[®]

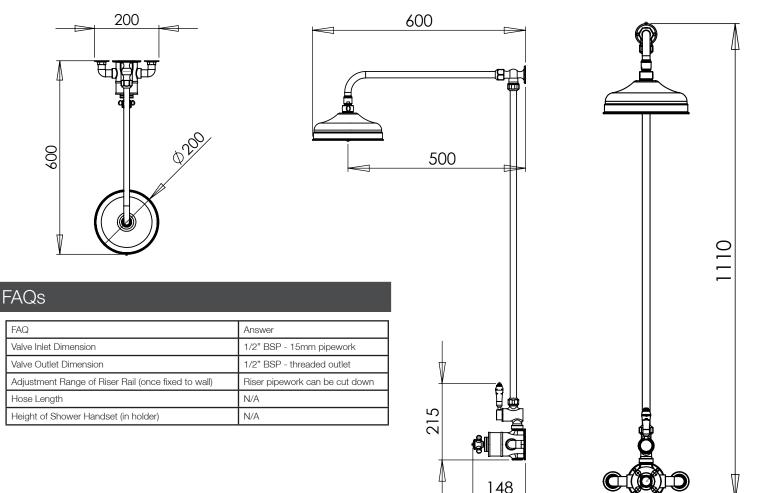
Cranborne Shower System

No.	Description	Code	Fix	ings Included
1	Cranborne Single Function Exposed Shower	SVSET125		YES
		FLOW RATE DATA IS TESTED UNDER LABORATORY CONDITIONS: ACTUAL FLOW RATE MAY VARY DEPENDING ON DOMESTIC SUPPLY AND ACCESSORIES		NDITIONS: ACTUAL ARY DEPENDING ON
		Min P	ressure:	0.3bar
		0.	3bar	6.74
		0.	4bar	7.78
		0.	5bar	8.70
		1	bar	12.30
	LL LL	2	bar	17.39
Xee may		3	bar	18.20

Dimensions - SVSET125

Diagrams not to scale. All dimensions in mm (tolerance of +/-5mm)

*Dimensions are subject to change, customers are advised to measure actual product before commencing installation.



ROPER RHODES®

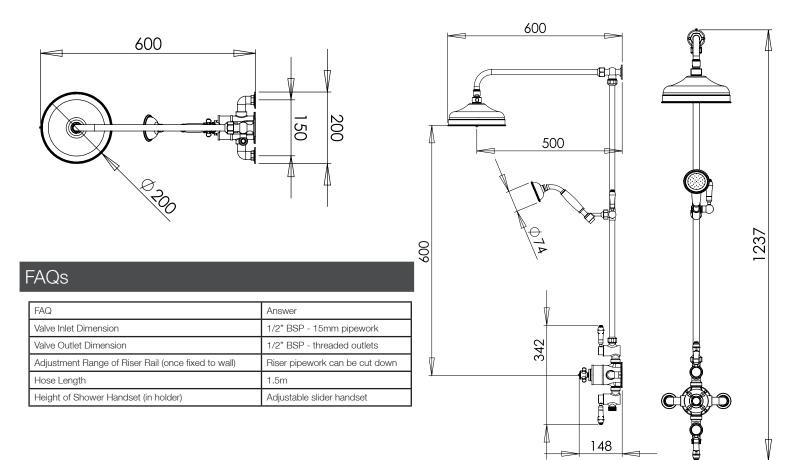
Cranborne Shower Systems

No.	Description	Code	Fixi	Fixings Included	
1	Cranborne Dual Function Exposed Shower System	SVSET124		YES	
		LA FLC	ABORATORY CON OW RATE MAY VA	IS TESTED UNDER IDITIONS: ACTUAL RY DEPENDING ON AND ACCESSORIES	
	N N		Min Pressure:	0.5bar	
		0.5bar	8.63		
			1bar	12.20	
			2bar	17.25	
			3bar	17.80	
			4bar	24.40	
Ŭ		5bar	27.04		

Dimensions - SVSET124

Diagrams not to scale. All dimensions in mm (tolerance of +/-5mm)

*Dimensions are subject to change, customers are advised to measure actual product before commencing installation.



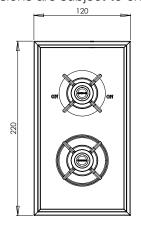
ROPER RHODES®

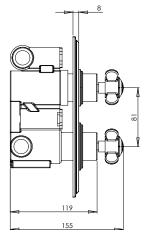
Cranborne Shower Systems

No.	Description	Code F	ixings Included	
1	Cranborne Dual Function Concealed Diverter Shower System	SVSET126	YES	
		FLOW RATE DATA IS TESTED UNDER LABORATORY CONDITIONS: ACTUAL FLOW RATE MAY VARY DEPENDING ON DOMESTIC SUPPLY AND ACCESSORIES		
		Min Pressure:	0.5bar	
		0.5bar	8.84	
		1bar	12.124	
		2bar	17.68	
		3bar	18.40	
k-2	(x-2)	4bar	25.00	
	f	5bar	27.70	
	1 1		•	

Dimensions - SVSET126

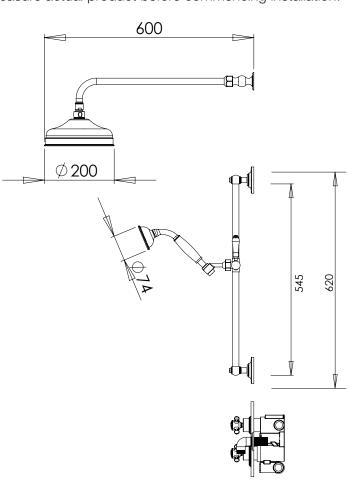
Diagrams not to scale. All dimensions in mm (tolerance of +/-5mm) *Dimensions are subject to change, customers are advised to measure actual product before commencing installation.





FAQs

FAQ	Answer
Valve Inlet Dimension	3/4" BSP
Valve Outlet Dimension	3/4" BSP
Adjustment Range of Riser Rail (once fixed to wall)	N/A
Hose Length	1.5m
Height of Shower Handset (in holder)	Adjustable



ROPER RHODES[®]

600

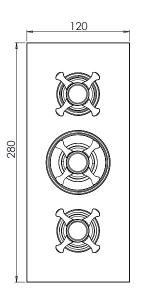
BC

Cranborne Shower Systems

No	Description	Codo	Fivingo Included	
No.	Description	Code	Fixings Included	
1	Cranborne Triple Function Concealed Diverter Shower System	SVSET128	YES	
		FLOW RATE DATA IS TEST LABORATORY CONDITION FLOW RATE MAY VARY DEF DOMESTIC SUPPLY AND AC		
		Min Pressure:	0.5bar	
	N N	0.5bar	8.84	
		1bar	12.124	
		2bar	17.68	
	And and a second	3bar	18.40	
	20-24	4bar	25.00	
		5bar	27.70	

Dimensions - SVSET128

Diagrams not to scale. All dimensions in mm (tolerance of +/-5mm) *Dimensions are subject to change, customers are advised to measure actual product before commencing installation.



FAQs

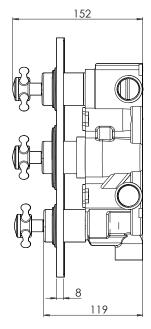
FAQ

Valve Inlet Dimension Valve Outlet Dimension

Hose Length

Adjustment Range of Riser Rail (once fixed to wall)

Height of Shower Handset (in holder)



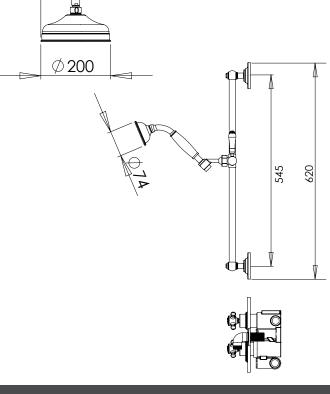
Answer 3/4 BSP

3/4" BSP

N/A

1.5m

Adjustable



Customer Services: Roper Rhodes Ltd | Brassmill Lane Trading Estate | Bath | BA1 3JF Tel: 01225 303 900 | Fax: 01225 448 877 | Email: sales@roperrhodes.co.uk | Web: www.roperrhodes.co.uk

ROPER RHODES[®]

Cranborne Shower Systems

No.	Description Co		e Fi	xings Included	
1	Cranborne Single Function Concealed Shower	SVSET127		YES	
		F	LABORATORY CON LOW RATE MAY VA	A IS TESTED UNDER ONDITIONS: ACTUAL VARY DEPENDING ON Y AND ACCESSORIES	
			Min Pressure:	0.3bar	
			0.3bar	6.90	
	ide Sin		0.4bar	7.97	
x-D)		0.5bar	8.91		
	ý-Đľ		1bar	12.60	
		2bar	17.82		

Dimensions - SVSET127

Diagrams not to scale. All dimensions in mm (tolerance of +/-5mm)

3bar

18.80

*Dimensions are subject to change, customers are advised to measure actual product before commencing installation.

