Keswick Shower System

ROPER RHODES®

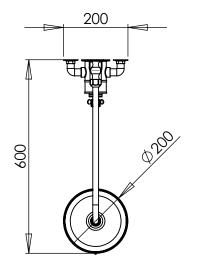
No.	Description	Code	Fixings Included
1	Keswick Single Function Exposed Shower System	SVSET130	YES
	• •	Min Pressure:	0.3bar
		0.3bar	6.74
		0.4bar	7.78
		0.5bar	8.70
		1bar	12.30
		2bar	17.39
		3bar	18.20
	,		10.20

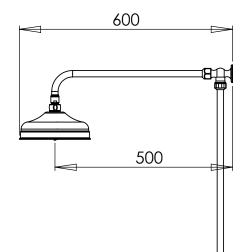
Dimensions - SVSET130

Diagrams not to scale. All dimensions in mm (tolerance of +/-5mm)

Flow from valve may vary depending on accessories and domestic supply.

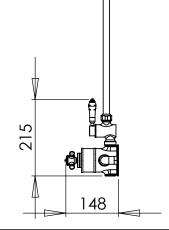
*Dimensions are subject to change, customers are advised to measure actual product before commencing installation.

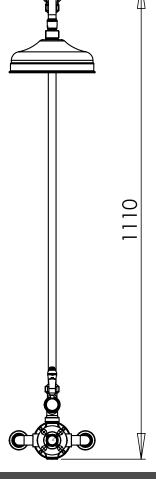




FAQs

FAQ	Answer	
Valve Inlet Dimension	1/2" BSP - 15mm pipework	
Valve Outlet Dimension	1/2" BSP - threaded outlet	
Adjustment Range of Riser Rail (once fixed to wall)	Riser pipework can be cut down	
Hose Length	N/A	
Height of Shower Handset (in holder)	N/A	





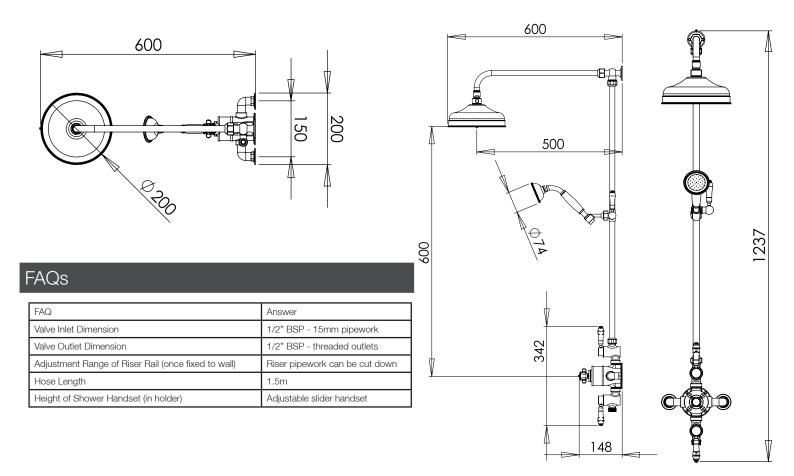
ROPER RHODES®

Keswick Shower Systems

No.	Description		Code	Fixings Included
1	Keswick Dual Function Exposed Shower System	S	VSET129	YES
			Min Pressure:	0.5bar
			0.5bar	8.63
		1bar	12.20	
		2bar	17.25	
		3bar	17.80	
		4bar	24.40	
			5bar	27.04
		Flow from valve may accessories and do		
Dimensi	ons - SVSET129			

Diagrams not to scale. All dimensions in mm (tolerance of +/-5mm)

*Dimensions are subject to change, customers are advised to measure actual product before commencing installation.



ROPER RHODES®

Keswick Shower Systems

No.	Description	Code	Fixings Included
1	Keswick Dual Function Concealed Diverter Shower System	SVSET131	YES



0.5bar	
8.84	
12.124	
17.68	
18.40	
25.00	
27.70	

Flow from valve may vary depending on accessories and domestic supply.

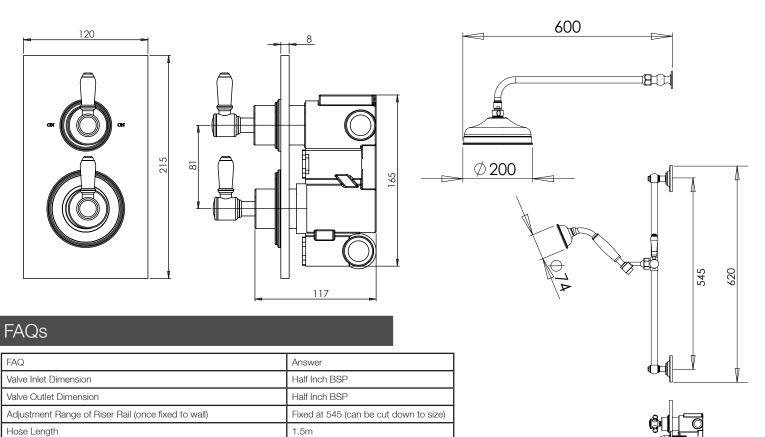
Dimensions - SVSET131

Height of Shower Handset (in holder)

Can the shower arm be cut down to length?

Diagrams not to scale. All dimensions in mm (tolerance of +/-5mm)

*Dimensions are subject to change, customers are advised to measure actual product before commencing installation.



Adjustable slider

ROPER RHODES®

Keswick Shower Systems

No.	Description	Code	Fixings Included
1	Keswick Triple Function Concealed Diverter Shower System	SVSET133	YES



Min Pressure:	0.5bar	
0.5bar	8.84	
1bar	12.124	
2bar	17.68	
3bar	18.40	
4bar	25.00	
5bar	27.70	
	·	

Flow from valve may vary depending on accessories and domestic supply.

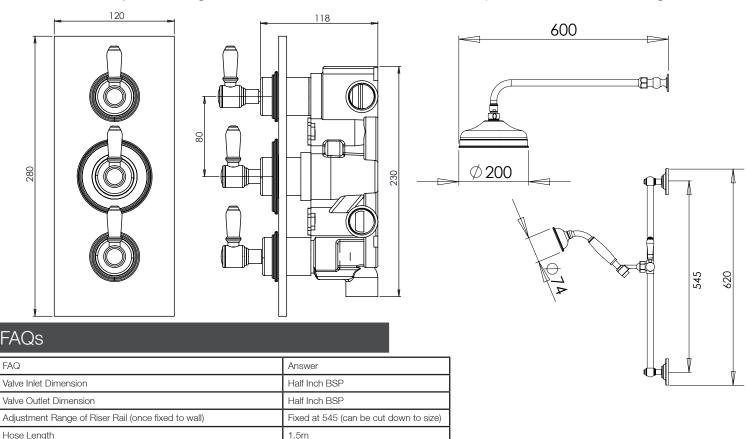
Dimensions - SVSET133

Height of Shower Handset (in holder)

Can the shower arm be cut down to length?

Diagrams not to scale. All dimensions in mm (tolerance of +/-5mm)

*Dimensions are subject to change, customers are advised to measure actual product before commencing installation.



Adjustable slider

Yes

ROPER RHODES®

Keswick Shower Systems

No.	Description	Code	Fixings Included
1	Keswick Single Function Concealed Shower System	SVSET132	YES



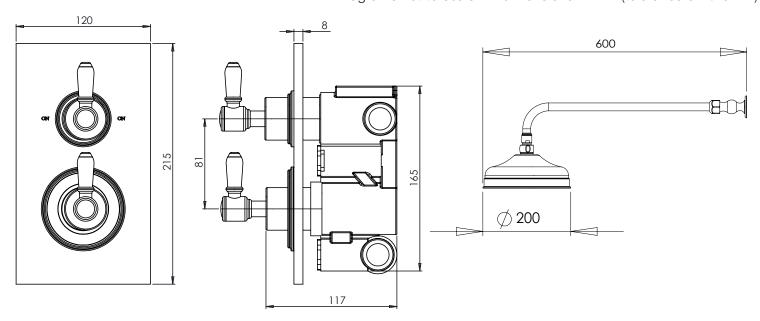
Min Pressure:	0.3bar	
0.3bar	6.90	
0.4bar	7.97	
0.5bar	8.91	
1bar	ar 12.60	
2bar	17.82	
3bar	18.80	

Flow from valve may vary depending on accessories and domestic supply.

Dimensions - SVSET132

*Dimensions are subject to change, customers are advised to measure actual product before commencing installation.

Diagrams not to scale. All dimensions in mm (tolerance of +/-5mm)



FAQs

FAQ	Answer	
Valve Inlet Dimension	Half Inch BSP	
Valve Outlet Dimension	Half Inch BSP	
Adjustment Range of Riser Rail (once fixed to wall)	Fixed at 545 (can be cut down to size)	
Hose Length	N/A	
Can the shower arm be cut down in length?	Yes	