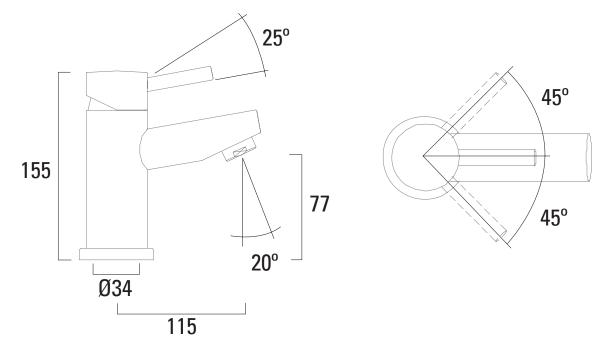
# ROPER RHODES<sup>®</sup>

Storm Basin Mixer - T221002

No. Description	Code	Fixings Included
1 Storm Basin Mixer	T221002	YES
	Min Pressure:	0.1bar
	0.1bar	6.89 litres / min
	0.2bar	9 litres / min
	0.3bar	10.9 litres / min
and the second sec	0.4bar	12.4 litres / min
	0.5bar	13.8 litres / min
	1bar	19.7 litres / min

### Dimensions - T221002

Diagrams not to scale. All dimensions in mm (tolerance of +/-5mm)



\*Dimensions are subject to change, customers are advised to measure actual product before commencing installation.

### FAQs

What is the size of the tap tail connection? The tap tails have a standard 1/2" BSP fixing.

What bore is the tap tail? The tails have a 10mm internal bore.

What length are the tap tails? The tails are 300mm in length.

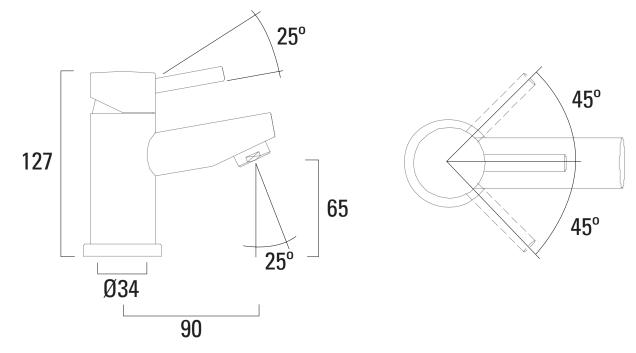
# ROPER RHODES<sup>®</sup>

Storm Mini Basin Mixer - T226002

No.	Description	Code	Fixings Included
1	Storm Mini Basin Mixer	T226002	YES
			,
		Min Pressure:	0.1bar
		0.1bar	6.24 litres/ min
		0.2bar	7.5 litres / min
		0.3bar	9 litres / min
	0.4bar	9.9 litres / min	
		0.5bar	11 litres / min
		1bar	15.7 litres / min

### Dimensions - T226002

Diagrams not to scale. All dimensions in mm (tolerance of +/-5mm)



\*Dimensions are subject to change, customers are advised to measure actual product before commencing installation.

#### FAQs

What is the size of the tap tail connection? The tap tails have a standard 1/2" BSP fixing.

What bore is the tap tail? The tails have a 10mm internal bore.

What length are the tap tails? The tails are 300mm in length.

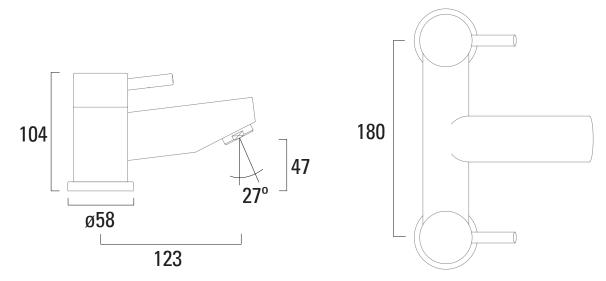
# ROPER RHODES<sup>®</sup>

Storm Bath Filler - T223202

No.	Description	Code	Fixings Included
1	Storm Bath Filler	T223202	YES
		Min Pressure:	0.2bar
		0.2bar	11.8 litres / min
		0.3bar	14.7 litres / min
		0.4bar	15.8 litres / min
		0.5bar	17.6 litres / min
		1bar	22.4 litres / min
		2bar	31.2 litres / min

### Dimensions - T223202

Diagrams not to scale. All dimensions in mm (tolerance of +/-5mm)



\*Dimensions are subject to change, customers are advised to measure actual product before commencing installation.

#### FAQs

Does the tap come fitted with an aerator? Yes, the aerator comes pre-installed but can be replaced.

What size plumbing fittings are needed for the threaded legs? This product will work with standard 3/4" plumbing fittings.

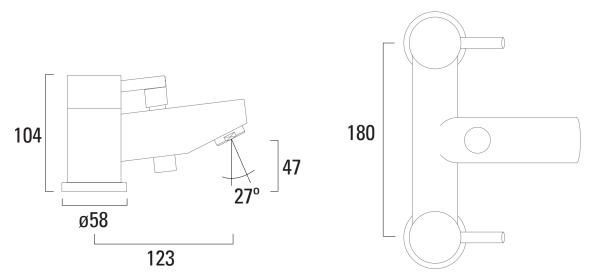
# ROPER RHODES<sup>®</sup>

Storm Bath Shower Mixer - T224002

No.	Description	Code	Fixings Included
1	Storm Bath Shower Mixer	T224202	YES
		Min Pressure:	0.2bar
		0.2bar	11 litres / min
	0.3bar	12.6 litres / min	
		0.4bar	13.7 litres / min
		0.5bar	14 litres / min
		1bar	15.9 litres / min
	111	2bar	23 litres / min

### Dimensions - T224202

Diagrams not to scale. All dimensions in mm (tolerance of +/-5mm)



\*Dimensions are subject to change, customers are advised to measure actual product before commencing installation.

#### FAQs

Does the tap come fitted with an aerator? Yes, the aerator comes pre-installed but can be replaced.

What size plumbing fittings are needed for the threaded legs? This product will work with standard 3/4" plumbing fittings.

What size are the connections for the shower hose? The threaded connections on the shower hose are a standard 1/2" BSP connection.

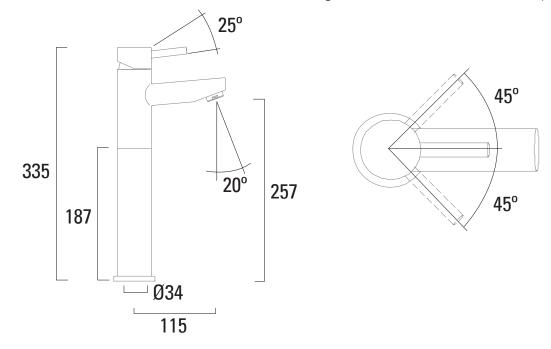
# ROPER RHODES<sup>®</sup>

Storm Tall Basin Mixer - T225002

No.	Description	Code	Fixings Included
1	Storm Tall Basin Mixer	T225002	YES
		Min Pressure:	0.1bar
		0.1bar	6.89 litres / min
		0.2bar	9 litres / min
		0.3bar	10.9 litres / min
		0.4bar	12.4 litres / min
		0.5bar	litres / min
		1bar	litres / min

### Dimensions - T225002

Diagrams not to scale. All dimensions in mm (tolerance of +/-5mm)



\*Dimensions are subject to change, customers are advised to measure actual product before commencing installation.

### FAQs

What is the size of the tap tail connection? The tap tails have a standard 1/2" BSP fixing.

What bore is the tap tail? The tails have a 10mm internal bore.

What length are the tap tails? The tails are 300mm in length.

# ROPER RHODES<sup>®</sup>

Storm Bidet Basin Mixer - T222002

No.	Description	Code	Fixings Included
1	Storm Bidet Basin Mixer	T222002	YES
		Min Pressure:	0.2bar
		0.2bar	6.8 litres / min
		0.3bar	7.5 litres / min
		0.4bar	8.1 litres / min
		0.5bar	9.7 litres / min
		1bar	11.5 litres / min
		2bar	18 litres / min

#### Dimensions - T222002

155 Ø34 107

\*Dimensions are subject to change, customers are advised to measure actual product before commencing installation.

### FAQs

What is the size of the tap tail connection? The tap tails have a standard 1/2" BSP fixing.

What bore is the tap tail? The tails have a 10mm internal bore.

What length are the tap tails? The tails are 300mm in length.

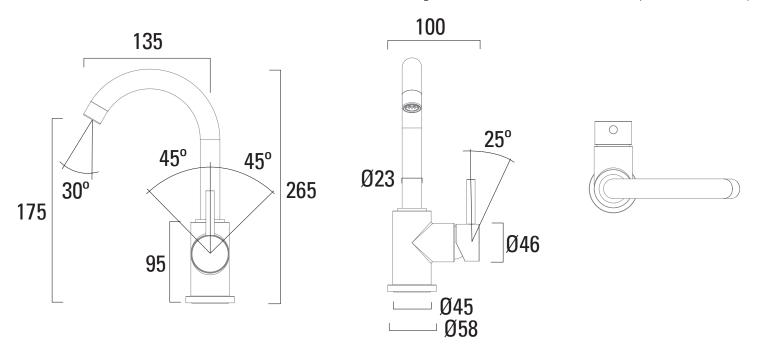
# ROPER RHODES<sup>®</sup>

Storm Side Action Basin Mixer - T221602

No.	Description	Code	Fixings Included
1	Storm Side Action Basin Mixer	T221602	YES
		Min Pressure:	0.1bar
		0.1bar	6.8 litres / min
		0.2bar	7.4 litres / min
		0.3bar	9 litres / min
		0.4bar	10.5 litres / min
		0.5bar	12.6 litres / min
		1bar	14.9 litres / min

#### Dimensions - T221602

Diagrams not to scale. All dimensions in mm (tolerance of +/-5mm)



\*Dimensions are subject to change, customers are advised to measure actual product before commencing installation.

#### FA<u>Qs</u>

What is the size of the tap tail connection? The tap tails have a standard 1/2" BSP fixing.

What bore is the tap tail? The tails have a 10mm internal bore.

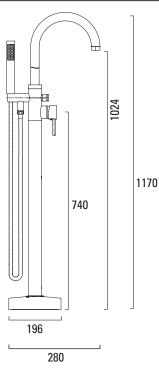
What length are the tap tails? The tails are 300mm in length.

# ROPER RHODES®

Storm Free Standing Bath Shower Mixer - T221902

No.	Description	Code	Fixings Included
1	Storm Free Standing Bath Shower Mixer	T221902	YES
	$\sim$		
		Min Pressure:	1bar
		1bar	14.2 litres / min
		2bar	16 litres / min

Dimensions - T221902



Diagrams not to scale. All dimensions in mm (tolerance of +/-5mm)

FAQ	Answer
Overall tap height	1065mm
Overall tap width	180mm
Height of spout exit	1025mm
Spout projection from body centre	228mm
Handle projection from body centre	60mm
Handle center height	730mm
Footprint size/Base Plate Diameter	200mm
Does spout rotate	Yes
Tap tails protrustion below base plate	165mm

\*Dimensions are subject to change, customers are advised to measure actual product before commencing installation.

### FAQs

What is the size of the tap tail connection? The tap tails have a standard 1/2" BSP fixing.

What bore is the tap tail? The tails have a 10mm internal bore.

What length are the tap tails? The tails are 300mm in length.

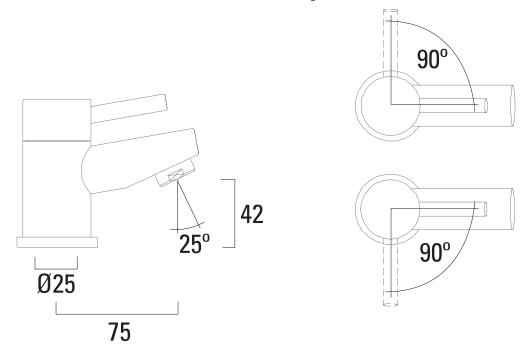
# ROPER RHODES<sup>®</sup>

Storm Basin Taps - T227002

No.	Description	Code	Fixings Included
1	Storm Basin Taps (Pair)	T227002	YES
		Min Pressure:	0.1bar
		0.1bar	5.1 litres / min
		0.2bar	6.8 litres / min
		0.3bar	7.5 litres / min
		0.4bar	8.1 litres / min
		0.5bar	9.7 litres / min
		1bar	11.5 litres / min

### Dimensions - T227002

Diagrams not to scale. All dimensions in mm (tolerance of +/-5mm)



\*Dimensions are subject to change, customers are advised to measure actual product before commencing installation.

### FAQs

What is the size of the tap tail connection? The tap tails have a standard 1/2" BSP fixing.

What bore is the tap tail? The tails have a 10mm internal bore.

What length are the tap tails? The tails are 300mm in length.