TECHNICAL DATA SHEET

Hampton Semi-Comfort Height Open Back CC WC

ROPER RHODES®

NO.	Description	Product Code	Fixings included	Gross Weight
1	Close Coupled Button Cistern	HAMTNK	YES	14KG
2	Slim Secure Fix Soft Close Seat	HAMSCTS-SF	YES	3KG
3	Open Back CC WC	HAMCCPAN2	YES	31KG





ı. 2x Nylon Floor Bracket

2. 4x Stainless Steel

Screws

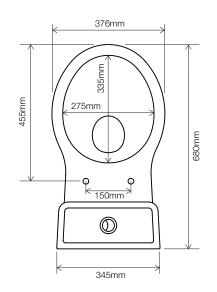
- 3. 2x Nylon Screw Plugs

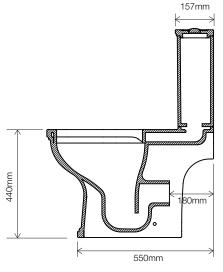
4. 2x Nylon Screw Collars

5. 2x Nylon Collars Caps (Metalic Finish)

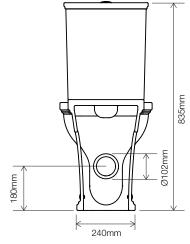
Spare Code: SPI 1078

DIMENSIONS





DIAGRAMS NOTTO SCALE | ALL DIMENSIONS IN MM TOLERANCE OF \pm 5MM ${\it ALL PRODUCTS CONFORM TO BRITISH STANDARDS }$



*Dimensions are subject to change, customers are advised to measure actual product before commencing installation.

**Fixing point dimensions are for guidance only. The positions of fixings must be checked when product is received.

FAQs

- Q Where is the inlet valve?
- A Bottom inlet, back left of pan.
- Q What is the flush volume?
- A 4.5/3L
- Q Are there any other compatible seats?
- A Yes, a solid wooden natural oak seat and painted wooden seats in matt black and white are available.
- Q Rim Type?
- A Rimless

- Q What finish is the ceramic glaze?
- A Alpine White
- Q What finish is the flush button supplied with the cistern?
- A Chrome
- Q Can the flush button be upgraded to a different finish?
- A Yes using the following codes:
- TR9027 (black),
- TR9039 (brushed brass)
- TR9048 (gunmetal)
- TR9052 (brushed bronze)
- TR9056 (brushed nickel)

Key Dimensions Descriptions	Key Dimensions (mm)	
Front to Back Footprint	420mm/550mm from wall	
Left to Right Footprint	240mm	
Bowl Front to Back	335mm	
Bowl Left to Right	275mm	
Pan Height (+Cistern)	440mm (835mm)	
Pan Overall Front to Back	680mm	
Centre Waste Outlet to Floor	180mm + 15mm - 10mm	
Width of Void	185mm	
Is there a Ceramic Brace Bar	No	
Distance from Spigot to back of Pan	180mm	