Technical Data Sheet

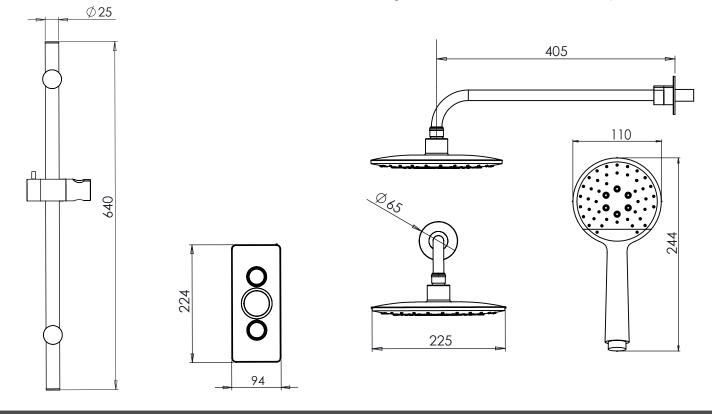
Shower Systems

TAVISTOCK

No.	Description	Code	Fixings Included		
1	Axiom Dual Function Shower System w/ Riser Kit	SAX2516	YES		
		Inlet Pressure	Flow Rate (I/min)		
		1bar	9.7		
	~ 	2bar	14		
		3bar	17		
	VI.	4bar	19		
		5bar	21		
		Flow from valve may vary depending on accessories and domestic supply.			

Dimensions - Overview

Diagrams not to scale. All dimensions in mm (tolerance of +/-5mm)



FAQs

How tall is the riser rail? Adjustable - Max Height: 640mm

How long is the shower hose? 1.5m

What is the minimum pressure for the valve? 1.0bar

What is the valve connection size? 1/2" BSP- suitable for 15mm pipework

Technical Data Sheet

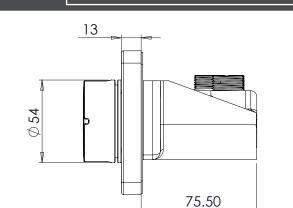
TAVISTOCK

Diagrams not to scale. All dimensions in mm .

Axiom Push Button Shower

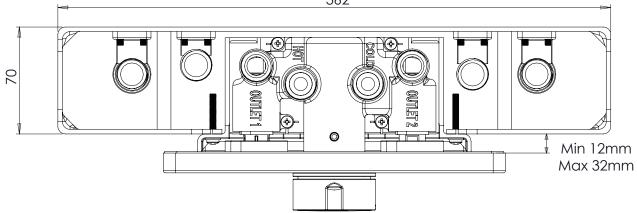
No.	D	Description		Code		Fixings Included	
1	1 Axiom Dual Push Button Shower Valve			N/A		YES	
Wh	ats in the box?	Material		Inlet Pressure	Flow Rate (I/min) Head	Flow Rate (l/min) Handset	
Cover Plate and controls		Chrome Plated Zinc		1bar	9.7	9.5	
Valve		(Body) Brass		2bar	14	13.5	
Flexible Hoses		PVC		3bar	17	16.5	
Ins	stallation Frame	Zinc Plated Steel		4bar	19	18.5	
				5bar	21	20.5	

Dimensions



362

94



*Dimensions are subject to change, customers are advised to measure actual product before commencing installation.

FAQs

How do I control the shower water flow? Push the button

Can I have both shower options on at the same time? Yes

What size pipework do I need? 15mm

What size timber stud do I need? Minimum depth of 89mm - Installation frame is designed to fit between 400mm centre studs

Is it suitable for brick walls? It is recommended you use CLS size 89mm depth within the wall

What is the size of the connections? The valve uses 1/2" connections

Does the valve include isolation points? Yes