TECHNICAL DATA SHEET

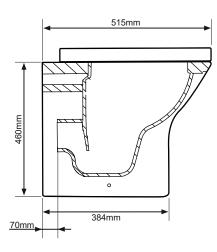
Structure Comfort Height Back To Wall WC Pan - BTWC450S

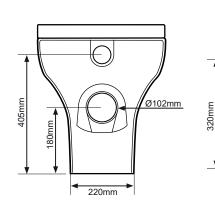
TAVISTOCK

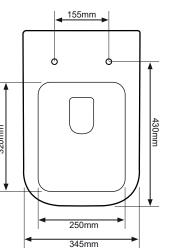
NO.	Description	Product Code	Fixings included	Gross Weight
I	Soft Close Toilet Seat	TS450S	YES	3KG
2	Back to Wall WC	BTWC450S	YES	25KG
	0	Theor Fixings	2.	 1. 2x Nylon Floor Bracket 2. 4x Stainless Steel Screws 3. 2x Nylon Screw Plugs 4. 2x Nylon Screw Collars 5. 2x Nylon Collars Caps (Metalic Finish)

DIMENSIONS

DIAGRAMS NOT TO SCALE | ALL DIMENSIONS IN MM TOLERANCE OF \pm 5MM $\mbox{ALL PRODUCTS CONFORM TO BRITISH STANDARDS}$







*Dimensions are subject to change, customers are advised to measure actual product before commencing installation. **Fixing point dimensions are for guidance only. The positions of fixings must be checked when product is received.

FAQs

Q - Are there any other compatible seats?

- A Yes, TS451S Structure Slim Seat
- Q Which concealed cistern do I use?
- A Comfort Cistern (TR9008) when installing with bathroom furniture.
- Q Rim type?
- A Box rim

Key Dimensions Descriptions	Key Dimensions (mm)	
Front to Back Footprint	384mm	
Left to Right Footprint	220mm	
Bowl Front to Back	320mm	
Bowl Left to Right	250mm	
Pan Height	460mm	
Pan Overall front to Back	515mm	
Centre Flush Inlet to Floor	405mm	
Centre Waste Outlet to Floor	l 80mm	
Width of Void	I 55mm	
Is there a Ceramic Brace Bar	No	
Distance from Spigot to back of Pan	70mm	