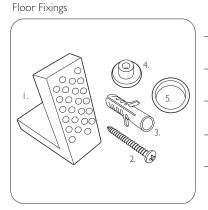
TECHNICAL DATA SHEET

Structure Back To Wall WC Pan - BTW450S

TAVISTOCK

NO.	Description	Product Code	Fixings included	Gross Weight
1	Soft Close Toilet Seat	TS450S	YES	3KG
2	Back to Wall WC	BTW450S	YES	23KG





ı. 2x Nylon Floor Bracket

2. 4x Stainless Steel Screws

3. 2x Nylon Screw Plugs

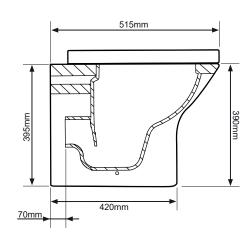
4. 2x Nylon Screw Collars

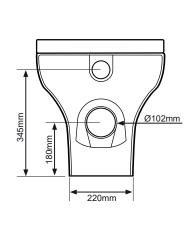
5. 2x Nylon Collars Caps (Metalic Finish)

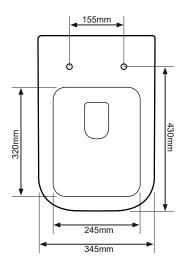
Spare Code: SP14211

DIMENSIONS

DIAGRAMS NOT TO SCALE | ALL DIMENSIONS IN MM TOLERANCE OF \pm 5MM ${\it ALL PRODUCTS CONFORM TO BRITISH STANDARDS }$







*Dimensions are subject to change, customers are advised to measure actual product before commencing installation.

FAQs

Q - Are there any other compatible seats?

A - Yes, TS45 I S Slim Seat

Q - Which concealed cistern do I use?

A - Torrent (TR9001) or Cascade (TR9002), depending on whether the water feed is bottom or side access. An In-Wall cistern (TR9009) is available for tiled-in installations.

Q - Rim type?

A - Box rim.

Key Dimensions Descriptions	Key Dimensions (mm)	
Front to Back Footprint	420mm	
Left to Right Footprint	220mm	
Bowl Front to Back	320mm	
Bowl Left to Right	245mm	
Pan Height	390mm	
Pan Overall front to Back	515mm	
Centre Flush Inlet to Floor	345mm	
Centre Waste Outlet to Floor	180mm	
Width of Void	155mm	
Is there a Ceramic Brace Bar	Yes	
Distance from Spigot to back of Pan	70mm	

^{**}Fixing point dimensions are for guidance only. The positions of fixings must be checked when product is received.